Gateway Medical Center

New Mixed-Use Development in the Medical Center

Wurzbach Rd. & Fredericksburg Rd. San Antonio, Texas

Gateway is an innovative 7 acre mixed-use development that will bring a range of amenities and services to the San Antonio Medical Center and the surrounding community.



10003 NW Military Hwy, Suite #2205 San Antonio, TX 78231

t 210.593.0777 f 210.593.0780



Project Information

Highlights:

- 64,000 square feet on 3 Floors
 - Level One: +/- 19,850 SF Medical Services
 - Level Two: +/- 24,000 SF Restaurants & Retail
 - Level Three: +/- 19,240 SF Medical Offices
- Easy access to both Wurzbach Rd and Fredericksburg Rd
- · Quality architectural finishes
- · Abundant surface parking for patients and customers

Traffic Counts:

- Fredericksburg 30,098
- Wurzbach 24,673





8435 Wurzbach is located at the gateway to the South Texas Medical Center.

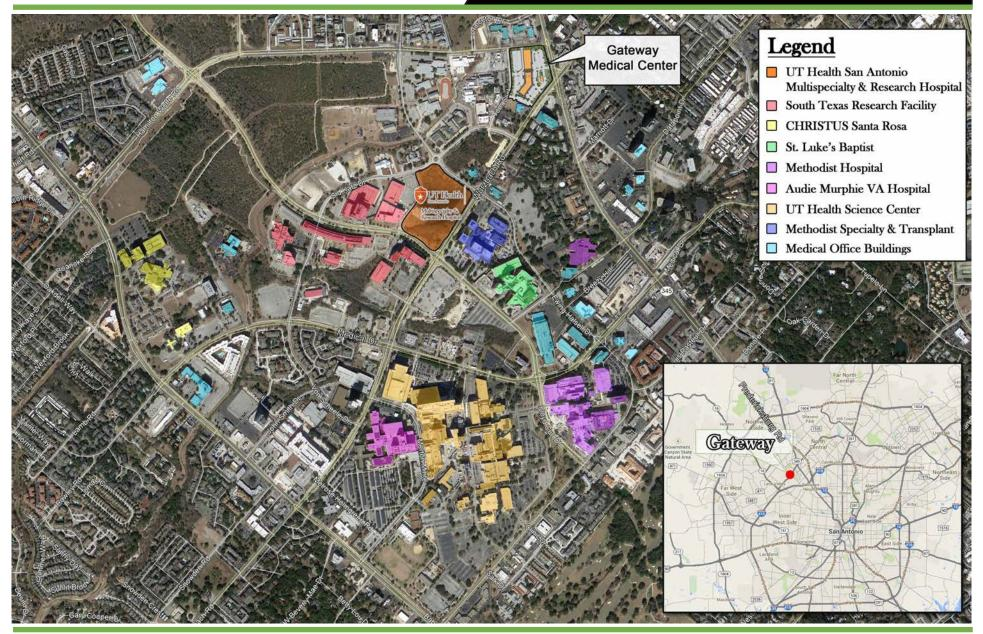
South Texas Medical Center Key Figures:

 Annual Patient Visits: 	5,750,000
 Total Employment: 	30,000
UT Health Science Center:	
Students -	3,250
 Faculty - 	1,730
Workforce -	5,400
• Medically related institutions:	75
Clinics:	45
Major Hospitals:	12

10003 NW Military Hwy, Suite #2205 San Antonio, TX 78231 t 210.593.0777 f 210.593.0780



Aerial of South Texas Medical Center



10003 NW Military Hwy, Suite #2205 San Antonio, TX 78231 t 210.593.0777 f 210.593.0780



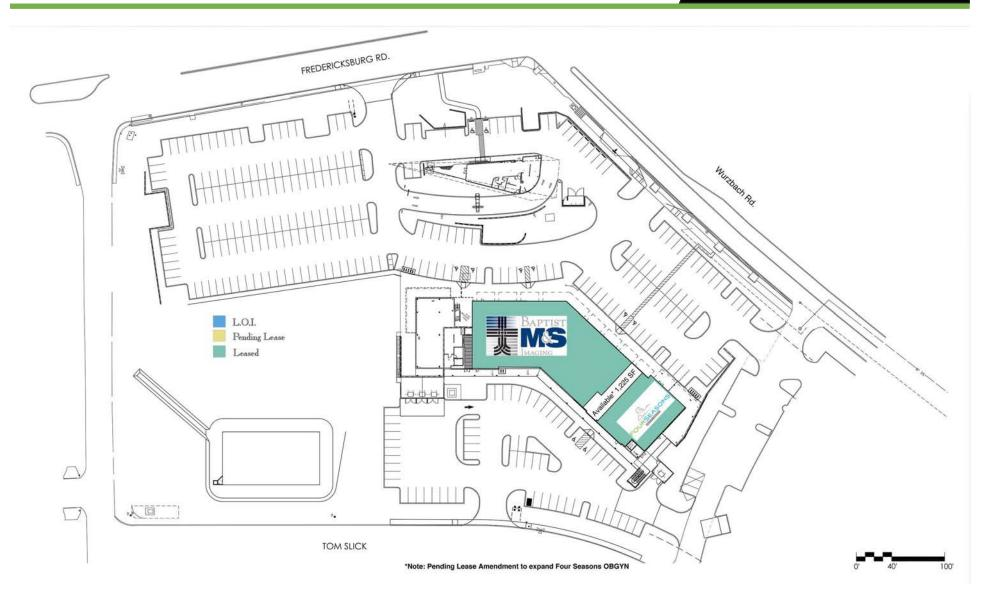
Overall Master Plan



10003 NW Military Hwy, Suite #2205 San Antonio, TX 78231 t 210.593.0777 f 210.593.0780



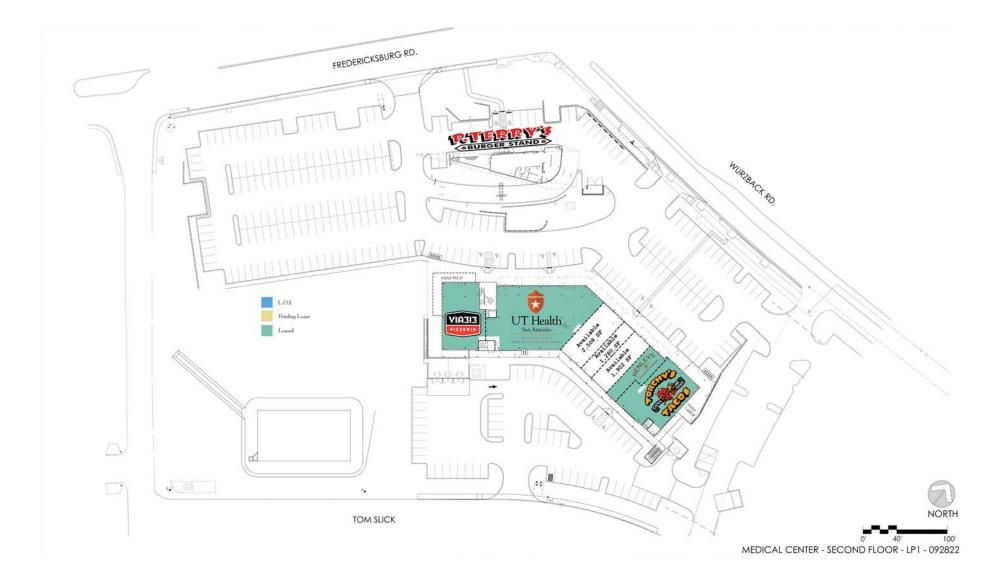
Level One Lease Plan



10003 NW Military Hwy, Suite #2205 San Antonio, TX 78231 t 210.593.0777 f 210.593.0780



Level Two Lease Plan



10003 NW Military Hwy, Suite #2205 San Antonio, TX 78231 t 210.593.0777 f 210.593.0780





10003 NW Military Hwy, Suite #2205 San Antonio, TX 78231 t 210.593.0777 f 210.593.0780

